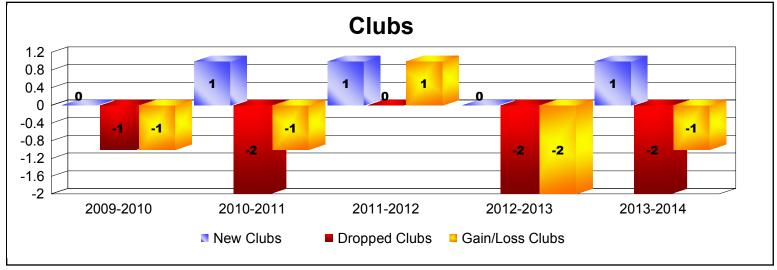
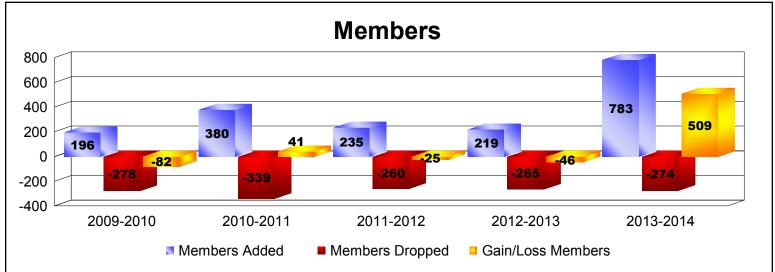
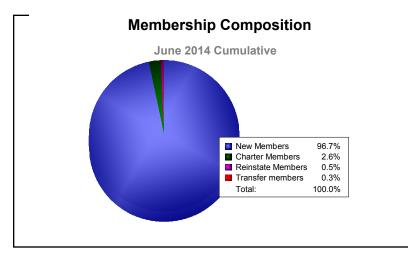
District 333 A

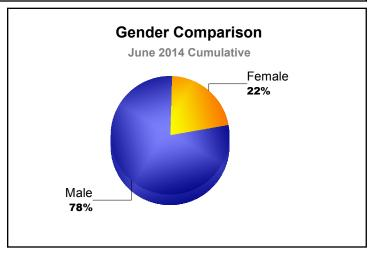
As of June 2014 Cumulative

Year	New Clubs	Dropped Clubs	Gain/ Loss Clubs	New Members	Charter Members	Reinstate Members	Transfer Members	Total Member Added	Total Members Dropped	Gain/ Loss Members
2009-2010	0	-1	-1	191	0	2	3	196	-278	-82
2010-2011	1	-2	-1	350	27	3	0	380	-339	41
2011-2012	1	0	1	205	24	4	2	235	-260	-25
2012-2013	0	-2	-2	189	2	2	26	219	-265	-46
2013-2014	1	-2	-1	757	20	4	2	783	-274	509
Average	1	-1	-1	338	15	3	7	363	-283	79









MBR0065 Page 1 of 1 9/2/2014 12:30:40PM